

CROP REPORT

Season start date:
May 2019
Period covered:
From June 25th to July 2nd

#2 - Emergence EvaluationWEATHER DATA

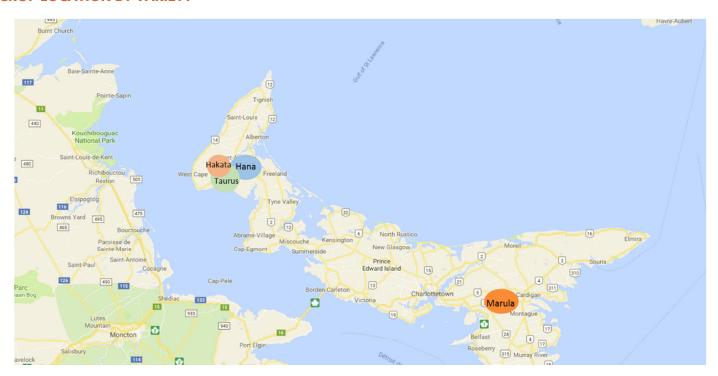
| Location | Rain (period / season) | Average temperature (min/max) | Accumulated CHU |
|-----------------------------|--|-------------------------------|-----------------|
| Maritimes 2017 | 75 mm / N/A | 3 °C / 16 °C | N/A |
| Maritimes 2018 | 59 mm / 137 mm | 3 °C / 17 °C | 178 |
| RAIN & DROUGHT - 59 mm | From the communications I'm getting on the Island, they seem to be doing very well with adequate moisture and normal temperatures. | | |
| AVERAGE TEMPERATURE - | The temperatures have been generally less intense than Eastern Ontario and Western Quebec. | | |
| | | | |

WEATHER FX ON PLANTS

Plants stages are very good for the time of year with good populations.

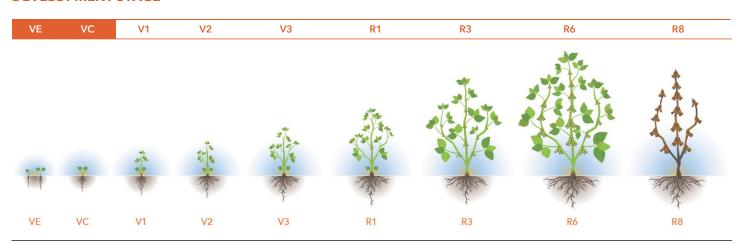
Mildly negative

CROP LOCATION BY VARIETY



Maritimes - Prince Edward Island

DEVELOPMENT STAGE



CROP MANAGEMENT

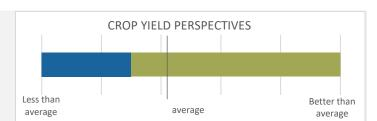
Weed management is also a challenge with sporadic rainfall to active to the residual herbicide programs.

ORGANIC CROP

Organic crop are on a great start with good emergence at this time.

GROWTH FORECAST





FIELDS OVERVIEW AND PLANT STAGE